FULPHILA- pegfilgrastim-jmdb injection Biocon Biologics Inc.
HIGHLIGHTS OF PRESCRIBING INFORMATION These highlights do not include all the informat

These highlights do not include all the information needed to use FULPHILA safely and effectively. See full prescribing information for FULPHILA.

 $FULPHILA^{(0)}$  (pegfilgrastim-jmdb) injection, for subcutaneous use Initial U.S. Approval: 2018

FULPHILA® (pegfilgrastim-jmdb) is biosimilar* to NEULASTA® (pegfilgrastim). (1)		
RECENT MAJOR CHANGES		
Warnings and Precautions, Thrombocytopenia (5.7) 03/2021 Warnings and Precautions, Myelodysplastic Syndrome (MDS) and Acute Myeloid Leukemia (AML) (5.10) 03/2021		

Fulphila is a leukocyte growth factor indicated to

• Decrease the incidence of infection, as manifested by febrile neutropenia, in patients with non-myeloid malignancies receiving myelosuppressive anti-cancer drugs associated with a clinically significant incidence of febrile neutropenia. (1.1)

#### Limitations of Use

Fulphila is not indicated for the mobilization of peripheral blood progenitor cells for hematopoietic stem cell transplantation.

## DOSAGE AND ADMINISTRATION ......

- Patients with cancer receiving myelosuppressive chemotherapy
  - 6 mg administered subcutaneously once per chemotherapy cycle. (2.1)
  - Do not administer between 14 days before and 24 hours after administration of cytotoxic chemotherapy. (2.1)
  - Use weight based dosing for pediatric patients weighing less than 45 kg; refer to Table 1. (2.2)

## ------DOSAGE FORMS AND STRENGTHS ------

• Injection: 6 mg/0.6 mL solution in a single-dose prefilled syringe for manual use only. (3)

## Patients with a history of serious allergic reactions to human granulecute seleny stimulating factors such

Patients with a history of serious allergic reactions to human granulocyte colony-stimulating factors such as pegfilgrastim products or filgrastim products. (4)

## ..... WARNINGS AND PRECAUTIONS

- Fatal splenic rupture: Evaluate patients who report left upper abdominal or shoulder pain for an enlarged spleen or splenic rupture. (5.1)
- Acute respiratory distress syndrome (ARDS): Evaluate patients who develop fever, lung infiltrates, or respiratory distress. Discontinue Fulphila in patients with ARDS. (5.2)
- Serious allergic reactions, including anaphylaxis: Permanently discontinue Fulphila in patients with serious allergic reactions. (5.3)
- Fatal sickle cell crises: Discontinue Fulphila if sickle cell crisis occurs. (5.4)
- Glomerulonephritis: Evaluate and consider dose-reduction or interruption of Fulphila if causality is likely. (5.5)
- Thrombocytopenia: Monitor platelet counts. (5.7)
- Myelodysplastic Syndrome (MDS) and Acute Myeloid Leukemia (AML): Monitor patients with breast and lung cancer using Fulphila in conjunction with chemotherapy and/or radiotherapy for signs and symptoms of MDS/AML. (5.10)

	ADVERSE REACTIONS
Mark	difference in incidence common de placeta) and base particular

Most common adverse reactions ( $\geq$  5% difference in incidence compared to placebo) are bone pain and pain in extremity. (6.1)

To report SUSPECTED ADVERSE REACTIONS, contact Biocon Biologics Inc. at 1-833-986-1468 (1-877-4-INFO-RX) or FDA at 1-800-FDA-1088 or www.fda.gov/medwatch.

\*Biosimilar means that the biological product is approved based on data demonstrating that it is highly similar to an FDA-approved biological product, known as a reference product, and that there are no clinically meaningful differences between the biosimilar product and the reference product. Biosimilarity of Fulphila has been demonstrated for the condition(s) of use (e.g. indication(s), dosing regimen(s)), strength(s), dosage form(s), and route(s) of administration described in its Full Prescribing Information.

See 17 for PATIENT COUNSELING INFORMATION and FDA-approved patient labeling.

**Revised: 6/2023** 

#### **FULL PRESCRIBING INFORMATION: CONTENTS\***

#### 1 INDICATIONS AND USAGE

1.1 Patients with Cancer Receiving Myelosuppressive Chemotherapy

#### 2 DOSAGE AND ADMINISTRATION

- 2.1 Patients with Cancer Receiving Myelosuppressive Chemotherapy
- 2.2 Administration

#### 3 DOSAGE FORMS AND STRENGTHS

**4 CONTRAINDICATIONS** 

#### 5 WARNINGS AND PRECAUTIONS

- 5.1 Splenic Rupture
- 5.2 Acute Respiratory Distress Syndrome
- 5.3 Serious Allergic Reactions
- 5.4 Use in Patients with Sickle Cell Disorders
- 5.5 Glomerulonephritis
- 5.6 Leukocytosis
- 5.7 Thrombocytopenia
- 5.8 Capillary Leak Syndrome
- 5.9 Potential for Tumor Growth Stimulatory Effects on Malignant Cells
- 5.10 Myelodysplastic Syndrome (MDS) and Acute Myeloid Leukemia (AML) in Patients with Breast and Lung Cancer
- 5.11 Aortitis
- 5.12 Nuclear Imaging

#### 6 ADVERSE REACTIONS

- 6.1 Clinical Trials Experience
- 6.2 Immunogenicity
- 6.3 Postmarketing Experience

#### **8 USE IN SPECIFIC POPULATIONS**

- 8.1 Pregnancy
- 8.2 Lactation
- 8.4 Pediatric Use
- 8.5 Geriatric Use

#### 10 OVERDOSAGE

#### 11 DESCRIPTION

## 12 CLINICAL PHARMACOLOGY

12.1 Mechanism of Action

- 12.2 Pharmacodynamics
- 12.3 Pharmacokinetics

#### 13 NONCLINICAL TOXICOLOGY

13.1 Carcinogenesis, Mutagenesis, Impairment of Fertility

#### **14 CLINICAL STUDIES**

14.1 Patients with Cancer Receiving Myelosuppressive Chemotherapy

## 16 HOW SUPPLIED/STORAGE AND HANDLING

#### 17 PATIENT COUNSELING INFORMATION

\* Sections or subsections omitted from the full prescribing information are not listed.

#### **FULL PRESCRIBING INFORMATION**

#### 1 INDICATIONS AND USAGE

## 1.1 Patients with Cancer Receiving Myelosuppressive Chemotherapy

Fulphila is indicated to decrease the incidence of infection, as manifested by febrile neutropenia, in patients with non-myeloid malignancies receiving myelosuppressive anticancer drugs associated with a clinically significant incidence of febrile neutropenia [see Clinical Studies (14.1)].

## Limitations of Use

Fulphila is not indicated for the mobilization of peripheral blood progenitor cells for hematopoietic stem cell transplantation.

#### 2 DOSAGE AND ADMINISTRATION

## 2.1 Patients with Cancer Receiving Myelosuppressive Chemotherapy

The recommended dosage of Fulphila is a single subcutaneous injection of 6 mg administered once per chemotherapy cycle. For dosing in pediatric patients weighing less than 45 kg, refer to Table 1. Do not administer Fulphila between 14 days before and 24 hours after administration of cytotoxic chemotherapy.

#### 2.2 Administration

Fulphila is administered subcutaneously via a single-dose prefilled syringe for manual use.

Prior to use, remove the carton from the refrigerator and allow the Fulphila prefilled syringe to reach room temperature for a minimum of 30 minutes. Discard any prefilled syringe left at room temperature for greater than 72 hours.

Parenteral drug products should be inspected visually for particulate matter and discoloration prior to administration, whenever solution and container permit. Do not administer Fulphila if discoloration or particulates are observed.

## Pediatric Patients weighing less than 45 kg

The Fulphila prefilled syringe is not designed to allow for direct administration of doses less than 0.6 mL (6 mg). The syringe does not bear graduation marks, which are necessary to accurately measure doses of Fulphila less than 0.6 mL (6 mg) for direct administration to patients. Thus, the direct administration to patients requiring dosing of less than 0.6 mL (6 mg) is not recommended due to the potential for dosing errors. Refer to Table 1.

Table 1. Dosing of Fulphila for pediatric patients weighing less than 45 kg

Body Weight	Fulphila Dose	Volume to Administer
Less than 10 kg*	See below	See below
10 to 20 kg	1.5 mg	0.15 mL
21 to 30 kg	2.5 mg	0.25 mL
31 to 44 kg	4 mg	0.4 mL

<sup>\*</sup> For pediatric patients weighing less than 10 kg, administer 0.1 mg/kg (0.01 mL/kg) of Fulphila.

#### **3 DOSAGE FORMS AND STRENGTHS**

Fulphila is a clear, colorless, preservative-free solution available as:

• Injection: 6 mg/0.6 mL in a single-dose prefilled syringe for manual use only.

#### 4 CONTRAINDICATIONS

Fulphila is contraindicated in patients with a history of serious allergic reactions to pegfilgrastim products or filgrastim products. Reactions have included anaphylaxis [see Warnings and Precautions (5.3)].

#### **5 WARNINGS AND PRECAUTIONS**

## **5.1 Splenic Rupture**

Splenic rupture, including fatal cases, can occur following the administration of pegfilgrastim products. Evaluate for an enlarged spleen or splenic rupture in patients who report left upper abdominal or shoulder pain after receiving Fulphila.

## 5.2 Acute Respiratory Distress Syndrome

Acute respiratory distress syndrome (ARDS) can occur in patients receiving pegfilgrastim products. Evaluate patients who develop fever and lung infiltrates or respiratory distress after receiving Fulphila, for ARDS. Discontinue Fulphila in patients with ARDS.

## **5.3 Serious Allergic Reactions**

Serious allergic reactions, including anaphylaxis, can occur in patients receiving pegfilgrastim products. The majority of reported events occurred upon initial exposure. Allergic reactions, including anaphylaxis, can recur within days after the discontinuation

of initial anti-allergic treatment. Permanently discontinue Fulphila in patients with serious allergic reactions. Do not administer Fulphila to patients with a history of serious allergic reactions to pegfilgrastim products or filgrastim products.

#### 5.4 Use in Patients with Sickle Cell Disorders

Severe and sometimes fatal sickle cell crises can occur in patients with sickle cell disorders receiving pegfilgrastim products. Discontinue Fulphila if sickle cell crisis occurs.

## 5.5 Glomerulonephritis

Glomerulonephritis has occurred in patients receiving pegfilgrastim. The diagnoses were based upon azotemia, hematuria (microscopic and macroscopic), proteinuria, and renal biopsy. Generally, events of glomerulonephritis resolved after dose reduction or discontinuation of pegfilgrastim. If glomerulonephritis is suspected, evaluate for cause. If causality is likely, consider dose-reduction or interruption of Fulphila.

## 5.6 Leukocytosis

White blood cell (WBC) counts of  $100 \times 109$ /L or greater have been observed in patients receiving pegfilgrastim products. Monitoring of complete blood count (CBC) during Fulphila therapy is recommended.

## 5.7 Thrombocytopenia

Thrombocytopenia has been reported in patients receiving pegfilgrastim. Monitor platelet counts.

## **5.8 Capillary Leak Syndrome**

Capillary leak syndrome has been reported after G-CSF administration, including pegfilgrastim, and is characterized by hypotension, hypoalbuminemia, edema and hemoconcentration. Episodes vary in frequency, severity and may be life-threatening if treatment is delayed. Patients who develop symptoms of capillary leak syndrome should be closely monitored and receive standard symptomatic treatment, which may include a need for intensive care.

## 5.9 Potential for Tumor Growth Stimulatory Effects on Malignant Cells

The granulocyte colony-stimulating factor (G-CSF) receptor through which pegfilgrastim products and filgrastim products act has been found on tumor cell lines. The possibility that pegfilgrastim products act as a growth factor for any tumor type, including myeloid malignancies and myelodysplasia, diseases for which pegfilgrastim products are not approved, cannot be excluded.

# 5.10 Myelodysplastic Syndrome (MDS) and Acute Myeloid Leukemia (AML) in Patients with Breast and Lung Cancer

MDS and AML have been associated with the use of pegfilgrastim in conjunction with chemotherapy and/or radiotherapy in patients with breast and lung cancer. Monitor patients for signs and symptoms of MDS/AML in these settings.

#### 5.11 Aortitis

Aortitis has been reported in patients receiving pegfilgrastim. It may occur as early as the first week after start of therapy. Manifestations may include generalized signs and symptoms such as fever, abdominal pain, malaise, back pain, and increased inflammatory markers (e.g., c-reactive protein and white blood cell count). Consider aortitis in patients who develop these signs and symptoms without known etiology. Discontinue Fulphila if aortitis is suspected.

## 5.12 Nuclear Imaging

Increased hematopoietic activity of the bone marrow in response to growth factor therapy has been associated with transient positive bone imaging changes. This should be considered when interpreting bone imaging results.

#### **6 ADVERSE REACTIONS**

The following clinically significant adverse reactions are discussed in greater detail in other sections of the labeling:

- Splenic Rupture [See Warnings and Precautions (5.1)]
- Acute Respiratory Distress Syndrome [See Warnings and Precautions (5.2)]
- Serious Allergic Reactions [See Warnings and Precautions (5.3)]
- Use in Patients with Sickle Cell Disorders [See Warnings and Precautions (5.4)]
- Glomerulonephritis [See Warnings and Precautions (5.5)]
- Leukocytosis [See Warnings and Precautions (5.6)]
- Thrombocytopenia [See Warnings and Precautions (5.7)]
- Capillary Leak Syndrome [See Warnings and Precautions (5.8)]
- Potential for Tumor Growth Stimulatory Effects on Malignant Cells [See Warnings and Precautions (5.9)]
- Myelodysplastic syndrome [See Warnings and Precautions (5.10)]
- Acute myeloid leukemia [See Warnings and Precautions (5.10)]
- Aortitis [see Warnings and Precautions (5.11)]

## 6.1 Clinical Trials Experience

Because clinical trials are conducted under widely varying conditions, adverse reaction rates observed in the clinical trials of a drug cannot be directly compared with rates in the clinical trials of another drug and may not reflect the rates observed in clinical practice.

Pegfilgrastim clinical trials safety data are based upon 932 patients receiving pegfilgrastim in seven randomized clinical trials. The population was 21 to 88 years of age and 92% female. The ethnicity was 75% Caucasian, 18% Hispanic, 5% Black, and 1% Asian. Patients with breast (n=823), lung and thoracic tumors (n=53) and lymphoma (n=56) received pegfilgrastim after nonmyeloablative cytotoxic chemotherapy. Most patients received a single 100 mcg/kg (n=259) or a single 6 mg (n=546) dose per chemotherapy cycle over 4 cycles.

The following adverse reaction data in Table 2 are from a randomized, double-blind, placebo-controlled study in patients with metastatic or non-metastatic breast cancer receiving docetaxel  $100 \text{ mg/m}^2$  every 21 days (Study 3). A total of 928 patients were randomized to receive either 6 mg pegfilgrastim (n = 467) or placebo (n = 461). The patients were 21 to 88 years of age and 99% female. The ethnicity was 66% Caucasian,

31% Hispanic, 2% Black, and < 1% Asian, Native American, or other.

The most common adverse reactions occurring in  $\geq$  5% of patients and with a between-group difference of  $\geq$  5% higher in the pegfilgrastim arm in placebo-controlled clinical trials are bone pain and pain in extremity.

Table 2. Adverse Reactions with ≥ 5% Higher Incidence in Pegfilgrastim Patients Compared to Placebo in Study 3

Body System	Placebo	Pegfilgrastim 6 mg SC on Day		
Adverse Reaction	(N = 461)	2		
		(N = 467)		
Musculoskeletal and connective tissue disorders				
Bone pain	26%	31%		
Pain in extremity	4%	9%		

## Leukocytosis

In clinical studies, leukocytosis (WBC counts >  $100 \times 10^9$ /L) was observed in less than 1% of 932 patients with non-myeloid malignancies receiving pegfilgrastim. No complications attributable to leukocytosis were reported in clinical studies.

## 6.2 Immunogenicity

As with all therapeutic proteins, there is a potential for immunogenicity. The detection of antibody formation is highly dependent on the sensitivity and specificity of the assay. Additionally, the observed incidence of antibody (including neutralizing antibody) positivity in an assay may be influenced by several factors, including assay methodology, sample handling, timing of sample collection, concomitant medications, and underlying disease. For these reasons, comparison of the incidence of antibodies in the studies described below with the incidence of antibodies in other studies or to other pegfilgrastim products may be misleading.

Binding antibodies to pegfilgrastim were detected using a BIAcore assay. The approximate limit of detection for this assay is 500 ng/mL. Pre-existing binding antibodies were detected in approximately 6% (51/849) of patients with metastatic breast cancer. Four of 521 pegfilgrastim-treated subjects who were negative at baseline developed binding antibodies to pegfilgrastim following treatment. None of these 4 patients had evidence of neutralizing antibodies detected using a cell-based bioassay.

## **6.3 Postmarketing Experience**

The following adverse reactions have been identified during post approval use of pegfilgrastim products. Because these reactions are reported voluntarily from a population of uncertain size, it is not always possible to reliably estimate their frequency or establish a causal relationship to drug exposure.

- Splenic rupture and splenomegaly (enlarged spleen) [see Warnings and Precautions (5.1)]
- Acute respiratory distress syndrome (ARDS) [see Warnings and Precautions (5.2)]
- Allergic reactions/hypersensitivity, including anaphylaxis, skin rash, and urticaria, generalized erythema, and flushing [see Warnings and Precautions (5.3)]

- Sickle cell crisis [see Warnings and Precautions (5.4)]
- Glomerulonephritis [see Warnings and Precautions (5.5)]
- Leukocytosis [see Warnings and Precautions (5.6)]
- Thrombocytopenia [see Warnings and Precautions (5.7)]
- Capillary Leak Syndrome [see Warnings and Precautions (5.8)]
- Injection site reactions
- · Sweet's syndrome, (acute febrile neutrophilic dermatosis), cutaneous vasculitis
- Myelodysplastic syndrome (MDS) and acute myeloid leukemia (AML) in patients with breast and lung cancer receiving chemotherapy and/or radiotherapy [see Warnings and Precautions (5.10)]
- Aortitis [see Warnings and Precautions (5.11)]
- Alveolar hemorrhage

#### **8 USE IN SPECIFIC POPULATIONS**

## 8.1 Pregnancy

## **Risk Summary**

Although available data with Fulphila or pegfilgrastim product use in pregnant women are insufficient to establish whether there is a drug associated risk of major birth defects, miscarriage, or adverse maternal or fetal outcomes, there are available data from published studies in pregnant women exposed to filgrastim products. These studies have not established an association of filgrastim product use during pregnancy with major birth defects, miscarriage or adverse maternal or fetal outcomes.

In animal studies, no evidence of reproductive/developmental toxicity occurred in the offspring of pregnant rats that received cumulative doses of pegfilgrastim approximately 10 times the recommended human dose (based on body surface area). In pregnant rabbits, increased embryolethality and spontaneous abortions occurred at 4 times the maximum recommended human dose simultaneously with signs of maternal toxicity (see Data).

The estimated background risk of major birth defects and miscarriage for the indicated population is unknown. All pregnancies have a background risk of birth defect, loss, or other adverse outcomes. In the U.S. general population, the estimated background risk of major birth defects and miscarriage in clinically recognized pregnancies is 2-4% and 15-20%, respectively.

#### Data

#### **Human Data**

Retrospective studies indicate that exposure to pegfilgrastim is without significant adverse effect on fetal outcomes and neutropenia. Preterm deliveries have been reported in some patients.

#### **Animal Data**

Pregnant rabbits were dosed with pegfilgrastim subcutaneously every other day during the period of organogenesis. At cumulative doses ranging from the approximate human dose to approximately 4 times the recommended human dose (based on body surface area), the treated rabbits exhibited decreased maternal food consumption, maternal weight loss, as well as reduced fetal body weights and delayed ossification of the fetal skull; however, no structural anomalies were observed in the offspring from either study. Increased incidences of post-implantation losses and spontaneous abortions (more than half the pregnancies) were observed at cumulative doses approximately 4 times the recommended human dose, which were not seen when pregnant rabbits were exposed to the recommended human dose.

Three studies were conducted in pregnant rats dosed with pegfilgrastim at cumulative doses up to approximately 10 times the recommended human dose at the following stages of gestation: during the period of organogenesis, from mating through the first half of pregnancy, and from the first trimester through delivery and lactation. No evidence of fetal loss or structural malformations was observed in any study. Cumulative doses equivalent to approximately 3 and 10 times the recommended human dose resulted in transient evidence of wavy ribs in fetuses of treated mothers (detected at the end of gestation but no longer present in pups evaluated at the end of lactation).

#### 8.2 Lactation

## Risk Summary

There are no data on the presence of pegfilgrastim products in human milk, the effects on the breastfed child, or the effects on milk production. Other filgrastim products are secreted poorly into breast milk, and filgrastim products are not absorbed orally by neonates. The developmental and health benefits of breastfeeding should be considered along with the mother's clinical need for Fulphila and any potential adverse effects on the breastfed child from Fulphila or from the underlying maternal condition.

#### 8.4 Pediatric Use

The safety and effectiveness of pegfilgrastim have been established in pediatric patients. No overall differences in safety were identified between adult and pediatric patients based on postmarketing surveillance and review of the scientific literature.

Use of pegfilgrastim in pediatric patients for chemotherapy-induced neutropenia is based on adequate and well-controlled studies in adults with additional pharmacokinetic and safety data in pediatric patients with sarcoma [see Clinical Pharmacology (12.3) and Clinical Studies (14.1)].

#### 8.5 Geriatric Use

Of the 932 patients with cancer who received pegfilgrastim in clinical studies, 139 (15%) were aged 65 and over, and 18 (2%) were aged 75 and over. No overall differences in safety or effectiveness were observed between patients aged 65 and older and younger patients.

#### **10 OVERDOSAGE**

Overdosage of pegfilgrastim products may result in leukocytosis and bone pain. Events of edema, dyspnea, and pleural effusion have been reported in a single patient who administered pegfilgrastim on 8 consecutive days in error. In the event of overdose, the patient should be monitored for adverse reactions [see Adverse Reactions (6)].

#### 11 DESCRIPTION

Pegfilgrastim-jmdb is a covalent conjugate of recombinant methionyl human G-CSF and monomethoxypolyethylene glycol. Recombinant methionyl human G-CSF is a water-soluble 175 amino acid protein with a molecular weight of approximately 19 kilodaltons (kD). Recombinant methionyl human G-CSF is obtained from the bacterial fermentation of a strain of *E coli* transformed with a genetically engineered plasmid containing the human G-CSF gene. To produce pegfilgrastim-jmdb a 20 kD monomethoxypolyethylene glycol molecule is covalently bound to the N-terminal methionyl residue of recombinant methionyl human G-CSF. The average molecular weight of pegfilgrastim-jmdb is approximately 39 kD.

Fulphila (pegfilgrastim-jmdb) injection is intended for subcutaneous use only and is supplied in a single-dose prefilled syringe with a 29 gauge needle, with UltraSafe Passive Plus<sup>™</sup> Needle Guard. The prefilled syringe does not bear graduation marks and is designed to deliver the entire contents of the syringe (6 mg/0.6 mL).

The delivered 0.6 mL dose from the prefilled syringe contains 6 mg pegfilgrastim-jmdb (based on protein mass only) in a sterile, clear, colorless, preservative-free solution (pH 4.0) containing acetate (0.7 mg), D-sorbitol (30 mg), polysorbate 20 (0.024 mg) and sodium (0.01 mg) in Water for Injection, USP.

#### 12 CLINICAL PHARMACOLOGY

#### 12.1 Mechanism of Action

Pegfilgrastim products are colony-stimulating factors that act on hematopoietic cells by binding to specific cell surface receptors, thereby stimulating proliferation, differentiation, commitment, and end cell functional activation.

## 12.2 Pharmacodynamics

Animal data and clinical data in humans suggest a correlation between pegfilgrastim products exposure and the duration of severe neutropenia as a predictor of efficacy. Selection of the dosing regimen of Fulphila is based on reducing the duration of severe neutropenia.

#### 12.3 Pharmacokinetics

The pharmacokinetics of pegfilgrastim was studied in 379 patients with cancer. The pharmacokinetics of pegfilgrastim was nonlinear, and clearance decreased with increases in dose. Neutrophil receptor binding is an important component of the clearance of pegfilgrastim, and serum clearance is directly related to the number of neutrophils. In addition to numbers of neutrophils, body weight appeared to be a factor. Patients with higher body weights experienced higher systemic exposure to pegfilgrastim after receiving a dose normalized for body weight. A large variability in the pharmacokinetics of pegfilgrastim was observed. The half-life of pegfilgrastim ranged from 15 to 80 hours after subcutaneous injection.

## Specific Populations

No gender-related differences were observed in the pharmacokinetics of pegfilgrastim, and no differences were observed in the pharmacokinetics of geriatric patients ( $\geq$  65 years of age) compared with younger patients (< 65 years of age) [see Use in Specific Populations (8.5)].

## Patients with Renal Impairment

In a study of 30 subjects with varying degrees of renal dysfunction, including end stage renal disease, renal dysfunction had no effect on the pharmacokinetics of pegfilgrastim.

## Pediatric Patients with Cancer Receiving Myelosuppressive Chemotherapy

The pharmacokinetics and safety of pegfilgrastim were studied in 37 pediatric patients with sarcoma in Study 4 [see Clinical Studies 14.1]. The mean ( $\pm$  standard deviation [SD]) systemic exposure (AUC<sub>0-inf</sub>) of pegfilgrastim after subcutaneous administration at 100 mcg/kg was 47.9 ( $\pm$  22.5) mcg·hr/mL in the youngest age group (0 to 5 years, n = 11), 22.0 ( $\pm$  13.1) mcg·hr/mL in the (6 to 11 years age group (n = 10), and 29.3 ( $\pm$  23.2) mcg·hr/mL in the 12 to 21 years age group (n = 13). The terminal elimination half-lives of the corresponding age groups were 30.1 ( $\pm$  38.2) hours, 20.2 ( $\pm$  11.3) hours, and 21.2 ( $\pm$  16.0) hours, respectively.

#### 13 NONCLINICAL TOXICOLOGY

## 13.1 Carcinogenesis, Mutagenesis, Impairment of Fertility

No carcinogenicity or mutagenesis studies have been performed with pegfilgrastim products.

Pegfilgrastim did not affect reproductive performance or fertility in male or female rats at cumulative weekly doses approximately 6 to 9 times higher than the recommended human dose (based on body surface area).

#### 14 CLINICAL STUDIES

## 14.1 Patients with Cancer Receiving Myelosuppressive Chemotherapy

Pegfilgrastim was evaluated in three randomized, double-blind, controlled studies. Studies 1 and 2 were active-controlled studies that employed doxorubicin 60 mg/m² and docetaxel 75 mg/m² administered every 21 days for up to 4 cycles for the treatment of metastatic breast cancer. Study 1 investigated the utility of a fixed dose of pegfilgrastim. Study 2 employed a weight-adjusted dose. In the absence of growth factor support, similar chemotherapy regimens have been reported to result in a 100% incidence of severe neutropenia (ANC < 0.5 x  $10^9$ /L) with a mean duration of 5 to 7 days and a 30% to 40% incidence of febrile neutropenia. Based on the correlation between the duration of severe neutropenia and the incidence of febrile neutropenia found in studies with filgrastim, duration of severe neutropenia was chosen as the primary endpoint in both studies, and the efficacy of pegfilgrastim was demonstrated by establishing comparability to filgrastim-treated patients in the mean days of severe neutropenia.

In Study 1, 157 patients were randomized to receive a single subcutaneous injection of pegfilgrastim (6 mg) on day 2 of each chemotherapy cycle or daily subcutaneous

filgrastim (5 mcg/kg/day) beginning on day 2 of each chemotherapy cycle. In Study 2, 310 patients were randomized to receive a single subcutaneous injection of pegfilgrastim (100 mcg/kg) on day 2 or daily subcutaneous filgrastim (5 mcg/kg/day) beginning on day 2 of each chemotherapy cycle.

Both studies met the major efficacy outcome measure of demonstrating that the mean days of severe neutropenia of pegfilgrastim-treated patients did not exceed that of filgrastim-treated patients by more than 1 day in cycle 1 of chemotherapy. The mean days of cycle 1 severe neutropenia in Study 1 were 1.8 days in the pegfilgrastim arm compared to 1.6 days in the filgrastim arm [difference in means 0.2 (95% CI -0.2, 0.6)] and in Study 2 were 1.7 days in the pegfilgrastim arm compared to 1.6 days in the filgrastim arm [difference in means 0.1 (95% CI -0.2, 0.4)].

A secondary endpoint in both studies was days of severe neutropenia in cycles 2 through 4 with results similar to those for cycle 1.

Study 3 was a randomized, double-blind, placebo-controlled study that employed docetaxel 100 mg/m² administered every 21 days for up to 4 cycles for the treatment of metastatic or non-metastatic breast cancer. In this study, 928 patients were randomized to receive a single subcutaneous injection of pegfilgrastim (6 mg) or placebo on day 2 of each chemotherapy cycle. Study 3 met the major trial outcome measure of demonstrating that the incidence of febrile neutropenia (defined as temperature  $\geq$  38.2°C and ANC  $\leq$  0.5 x109/L) was lower for pegfilgrastim-treated patients as compared to placebo-treated patients (1% versus 17%, respectively, p < 0.001). The incidence of hospitalizations (1% versus 14%) and IV anti-infective use (2% versus 10%) for the treatment of febrile neutropenia was also lower in the pegfilgrastim-treated patients compared to the placebo-treated patients.

Study 4 was a multicenter, randomized, open-label study to evaluate the efficacy, safety, and pharmacokinetics [see Clinical Pharmacology (12.3)] of pegfilgrastim in pediatric and young adult patients with sarcoma. Patients with sarcoma receiving chemotherapy age 0 to 21 years were eligible. Patients were randomized to receive subcutaneous pegfilgrastim as a single-dose of 100 mcg/kg (n=37) or subcutaneous filgrastim at a dose 5 mcg/kg/day (n=6) following myelosuppressive chemotherapy. Recovery of neutrophil counts was similar in the pegfilgrastim and filgrastim groups. The most common adverse reaction reported was bone pain.

#### 16 HOW SUPPLIED/STORAGE AND HANDLING

Fulphila single-dose prefilled syringe for manual use

Fulphila (pegfilgrastim-jmdb) Injection is a clear, colorless solution supplied in a prefilled single-dose syringe for manual use containing 6 mg pegfilgrastim-jmdb, supplied with a 29 gauge, 1/2-inch needle with an UltraSafe Passive Plus ™ Needle Guard.

Fulphila is provided in a dispensing pack containing one sterile 6 mg/0.6 mL prefilled syringe.

NDC 83257-005-41

Fulphila prefilled syringe does not bear graduation marks and is intended only to deliver the entire contents of the syringe (6 mg/0.6 mL) for direct administration. Use of the prefilled syringe is not recommended for direct administration for pediatric patients weighing less than 45 kg who require doses that are less than the full contents of the syringe.

Store refrigerated between 2° to 8°C (36° to 46°F) in the carton to protect from light or physical damage. Do not shake. Discard syringes stored at room temperature for more than 72 hours. Avoid freezing; if frozen, thaw in the refrigerator before administration. Discard syringe if frozen more than once.

#### 17 PATIENT COUNSELING INFORMATION

Advise the patient to read the FDA-approved patient labeling (Patient Information and Instructions for Use).

Advise patients of the following risks and potential risks with Fulphila:

- Splenic rupture and splenomegaly [see Warnings and Precautions (5.1)]
- Acute Respiratory Distress Syndrome [see Warnings and Precautions (5.2)]
- Serious allergic reactions [see Warnings and Precautions (5.3)]
- Sickle cell crisis [see Warnings and Precautions (5.4)]
- Glomerulonephritis [see Warnings and Precautions (5.5)]
- Increased risk of Myelodysplastic Syndrome and/or Acute Myeloid Leukemia in patients with breast and lung cancer who receive pegfilgrastim in conjunction with chemotherapy and/or radiation therapy [see Warnings and Precautions (5.10)]
- Capillary Leak Syndrome [see Warnings and Precautions (5.8)]
- Aortitis [see Warnings and Precautions (5.11)]

Instruct patients who self-administer Fulphila using the single-dose prefilled syringe of the:

- Importance of following the Instructions for Use.
- Dangers of reusing syringes.
- Importance of following local requirements for proper disposal of used syringes.

## Manufactured by:

Biocon Biologics Inc. 245 Main st, 2nd Floor Cambridge, MA 02142 U.S.A. U.S. License No. 2324

#### **Patient Information**

Fulphila<sup>®</sup> (FULL-fil-ah) (pegfilgrastim-jmdb) Injection Single-Dose Prefilled Syringe

## What is Fulphila?

Fulphila is a man-made form of granulocyte colony-stimulating factor (G-CSF). G-CSF is a substance produced by the body. It stimulates the growth of neutrophils, a type of white blood cell important in the body's fight against infection.

**Do not take Fulphila** if you have had a serious allergic reaction to pegfilgrastim products or filgrastim products.

# Before you receive Fulphila, tell your healthcare provider about all of your medical conditions, including if you:

- have a sickle cell disorder.
- have kidney problems.
- are pregnant or plan to become pregnant. It is not known if Fulphila will harm your unborn baby.
- are breastfeeding or plan to breastfeed. It is not known if Fulphila passes into your breast milk.

**Tell your healthcare provider about all of the medicines you take,** including prescription and over-the-counter medicines, vitamins, and herbal supplements.

## How will I receive Fulphila?

- Fulphila is given as an injection under your skin (subcutaneous injection) by a healthcare provider. If your healthcare provider decides that the subcutaneous injections can be given at home by you or your caregiver, follow the detailed "Instructions for Use" that comes with your Fulphila for information on how to prepare and inject a dose of Fulphila.
- You and your caregiver will be shown how to prepare and inject Fulphila before you use it.
- You should not inject a dose of Fulphila to children weighing less than 45 kg from a
  Fulphila prefilled syringe. A dose less than 0.6 mL (6 mg) cannot be accurately
  measured using the Fulphila prefilled syringe.
- If you are receiving Fulphila because you are also receiving chemotherapy, the last dose of Fulphila should be injected at least 14 days before and 24 hours after your dose of chemotherapy.
- If you miss a dose of Fulphila, talk to your healthcare provider about when you should give your next dose.

# What are possible side effects of Fulphila? Fulphila may cause serious side effects, including:

- **Spleen rupture.** Your spleen may become enlarged and can rupture. A ruptured spleen can cause death. Call your healthcare provider right away if you have pain in the left upper stomach area or your left shoulder.
- A serious lung problem called Acute Respiratory Distress Syndrome
  (ARDS). Call your healthcare provider or get emergency care right away if you
  have shortness of breath with or without a fever, trouble breathing, or a fast rate
  of breathing.
- Serious allergic reactions. Fulphila can cause serious allergic reactions. These
  reactions can cause a rash over your whole body, shortness of breath, wheezing,
  dizziness, swelling around your mouth or eyes, fast heart rate, and sweating. If
  you have any of these symptoms, stop using Fulphila and call your healthcare
  provider or get emergency medical help right away.
- Sickle cell crises. You may have a serious sickle cell crisis if you have a sickle cell
  disorder and receive Fulphila. Serious sickle cell crises have happened in people with
  sickle cell disorders receiving pegfilgrastim that has sometimes led to death. Call
  your healthcare provider right away if you have symptoms of sickle cell crisis such

as pain or difficulty breathing.

- **Kidney injury (glomerulonephritis).** Fulphila can cause kidney injury. Call your healthcare provider right away if you develop any of the following symptoms:
  - swelling of your face or ankles
  - blood in your urine or dark colored urine
  - you urinate less than usual
- Increased white blood cell count (leukocytosis). Your healthcare provider will
  check your blood during treatment with Fulphila.
- Decreased platelet count (thrombocytopenia). Your healthcare provider will
  check your blood during treatment with Fulphila. Tell your healthcare provider if you
  have unusual bleeding or bruising during treatment with Fulphila. This could be a
  sign of decreased platelet counts, which may reduce the ability of your blood to
  clot.
- Capillary Leak Syndrome. Fulphila can cause fluid to leak from blood vessels into your body's tissues. This condition is called "Capillary Leak Syndrome" (CLS). CLS can quickly cause you to have symptoms that may become life-threatening. Get emergency medical help right away if you develop any of the following symptoms:
  - swelling or puffiness and are urinating less than usual
  - trouble breathing
  - swelling of your stomach-area (abdomen) and feeling of fullness
  - dizziness or feeling faint
  - a general feeling of tiredness
- Myelodysplastic syndrome and acute myeloid leukemia. If you have breast
  cancer or lung cancer, when Fulphila is used with chemotherapy and radiation
  therapy, or with radiation therapy alone, you may have an increased risk of
  developing a precancerous blood condition called myelodysplastic syndrome (MDS)
  or a blood cancer called acute myeloid leukemia (AML). Symptoms of MDS and AML
  may include tiredness, fever, and easy bruising or bleeding. Call your healthcare
  provider if you develop these symptoms during treatment with Fulphila
- Inflammation of the aorta (aortitis). Inflammation of the aorta (the large blood vessel which transports blood from the heart to the body) has been reported in patients who received pegfilgrastim. Symptoms may include fever, abdominal pain, feeling tired, and back pain. Call your healthcare provider if you experience these symptoms.

The most common side effects of Fulphila are pain in the bones, arms, and legs. These are not all the possible side effects of Fulphila.

Call your health care provider for medical advice about side effects. You may report side effects to FDA at 1-800-FDA-1088.

## How should I store Fulphila?

- Store Fulphila in the refrigerator between 36°F to 46°F (2°C to 8°C).
- Take Fulphila out of the refrigerator 30 minutes before use and allow it to reach room temperature before preparing an injection.
- Avoid freezing. If Fulphila is accidently frozen, allow the prefilled syringe to thaw in the refrigerator before injecting.
- **Do not** use a Fulphila prefilled syringe that has been frozen more than 1 time. Use

- a new Fulphila prefilled syringe.
- Keep the prefilled syringe in the original carton to protect from light or physical damage.
- Do not shake the prefilled syringe.
- Throw away (dispose of) any Fulphila that has been left at room temperature, 68°F to 77°F (20°C to 25°C) for more than 72 hours or frozen more than 1 time.

## Keep the Fulphila prefilled syringe out of the reach of children.

## General information about the safe and effective use of Fulphila.

Medicines are sometimes prescribed for purposes other than those listed in a Patient Information leaflet. Do not use Fulphila for a condition for which it was not prescribed. Do not give Fulphila to other people, even if they have the same symptoms that you have. It may harm them. You can ask your pharmacist or healthcare provider for information about Fulphila that is written for health professionals.

## What are the ingredients in Fulphila?

Active ingredient: pegfilgrastim-jmdb

Inactive ingredients: acetate, D-sorbitol, polysorbate 20, and sodium in Water for Injection.

Manufactured by: Biocon Biologics Inc.

245 Main st, 2nd Floor Cambridge, MA 02142 U.S.A

U.S. License No. 2324

Product of India. Code No.: KR/DRUGS/KTK/28D/07/2006

For more information, go to www.fulphila.com or call 1-833-986-1468.

This Patient Information has been approved by the U.S. Food and Drug Administration. Revised: 06/2023

FULPHILA® is a registered trademark of Biosimilars New Co Ltd; a Biocon Biologics Company.

Copyright © 2023 Biocon Biologics Inc. All rights reserved

## Manufactured by:

Biocon Biologics Inc. 245 Main st. 2nd Floor Cambridge, MA 02142 U.S.A. U.S. License No. 2324

Product of India

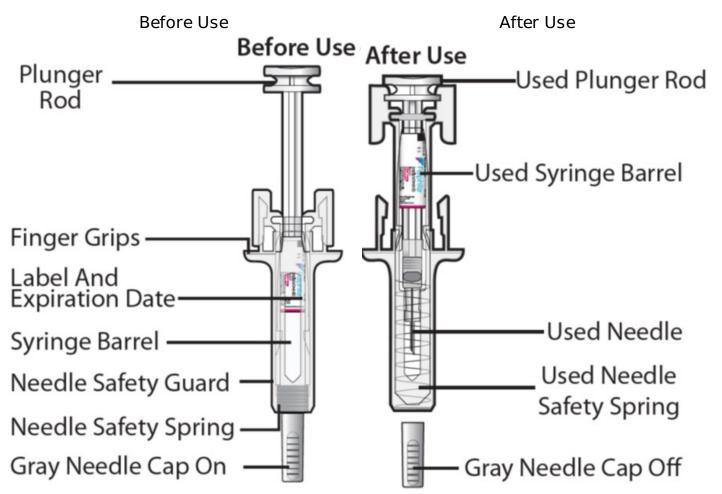
KR/DRUGS/KTK/28D/07/2006

Revised: 06/2023

BF1639/05

## **Instructions for Use**

FULPHILA® (FULL-fil-ah) (pegfilgrastim-jmdb) injection, for subcutaneous use Single-Dose Prefilled Syringe



**Important:** The needle is covered by the gray needle cap before use.

## **Important Information**

Read the Patient Information for important information you need to know about Fulphila before using these Instructions for Use.

## Storing the Fulphila prefilled syringe

- Store Fulphila in the refrigerator between 36°F to 46°F (2°C to 8°C).
- Take Fulphila out of the refrigerator 30 minutes before use and allow it to reach room temperature before preparing an injection.
- Avoid freezing. If Fulphila is accidentally frozen, allow the prefilled syringe to thaw in the refrigerator before injecting.
- **Do not** use a Fulphila prefilled syringe that has been frozen more than 1 time. Use a new Fulphila prefilled syringe.
- Throw away (dispose of) any Fulphila that has been left at room temperature, 68°F to 77°F (20°C to 25°C) for more than 72 hours or frozen more than 1 time. See
   Step 4: Disposing of used prefilled syringes.
- Keep the prefilled syringe in the original carton to protect from light or physical damage.
- For questions about storage, contact your healthcare provider or pharmacist.
- Keep the Fulphila prefilled syringe out of the reach of children.

## Before you use a Fulphila prefilled syringe, read this important information:

 It is important that you do not try to give yourself the injection unless you have received training from your healthcare provider.

- The prefilled syringe has a needle safety guard that will be activated to cover the needle after the injection is given. The needle safety guard will help prevent needlestick injuries to anyone who handles the prefilled syringe after the injection has been given.
- Make sure that the name Fulphila appears on the carton and prefilled syringe label.

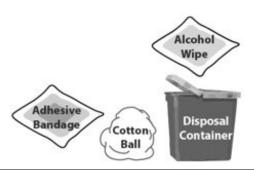
Fulphila is given as an injection into the tissue just under the skin (subcutaneous injection).

- You should not inject a dose of Fulphila to children weighing less than 45 kg from a Fulphila prefilled syringe. A dose less than 0.6 mL (6 mg) cannot be accurately measured using the Fulphila prefilled syringe.
- **Do not** use a prefilled syringe after the expiration date on the label.
- **Do not** shake the prefilled syringe.
- **Do not** use the prefilled syringe if the carton is open or damaged.
- Do not remove the gray needle cap from the prefilled syringe until you are ready to inject.
- Do not use the prefilled syringe if it has been dropped on a hard surface. The syringe may be broken even if you cannot see the break. Use a new prefilled syringe.
- **Do not** attempt to activate the prefilled syringe prior to injection.
- **Do not** attempt to remove the needle safety guard from the prefilled syringe.
- **Do not** attempt to remove the label from the prefilled syringe barrel before injecting your dose of Fulphila.

Call your healthcare provider if you have any questions.

## Step 1: Gather supplies

- A Find a clean, well-lit and flat work surface, such as a table.
- **B** Take the prefilled syringe carton out of the refrigerator and place it on your clean work surface. Allow it to reach room temperature for **30** minutes before giving an injection.
- **C** Remove the prefilled syringe tray from the carton.
- **D** Wash your hands thoroughly with soap and water.
- **E** Gather the supplies for the injection:
  - 1 alcohol wipe
  - 1 cotton ball or gauze pad
  - 1 adhesive bandage
  - an FDA-cleared sharps disposal container



## **Step 2: Prepare for injection**

**F** - Open the tray by peeling away the cover. Grab the needle safety guard to remove the prefilled syringe from the tray.

## For safety reasons:

- **Do not** grab the plunger rod.
- Do not grasp the gray needle cap.

**G** - Inspect the medicine and prefilled syringe.

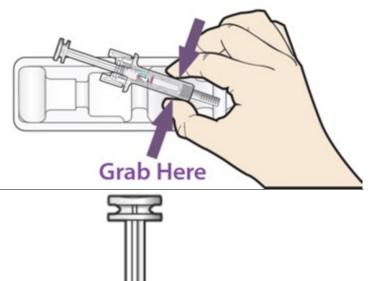
Make sure the medicine in the prefilled syringe is clear and colorless.

## **Do not** use the prefilled syringe if:

- The medicine is cloudy or discolored, or contains flakes or particles.
- The prefilled syringe has been dropped.
- Any part appears cracked or broken.
- The gray needle cap is missing or not securely attached.
- The expiration date printed on the label has passed.

In all cases, use a new prefilled syringe and call your healthcare provider.

- **H** Prepare and clean the injection site. There are 4 injection sites that you can use:
  - thigh
  - stomach area (abdomen), except for a 2-inch area right around the navel (belly button)
  - upper outer area of the buttocks (only if someone else is giving you the injection),



-Label

**Exp Date** 

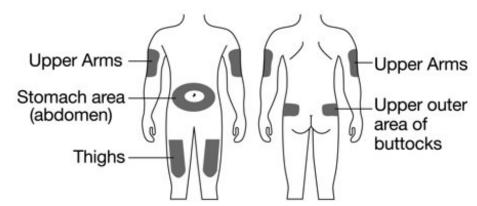
Medicine

Gray

Needle

and

• the outer area of the upper arm (only if someone else is giving you the injection).

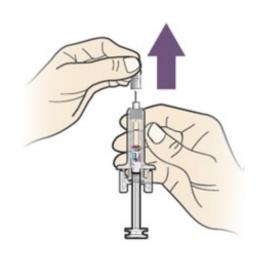


Clean the injection site with an alcohol wipe. Let the skin dry.

- Do not touch this area again before injecting.
- **Do not** inject into areas where the skin is tender, bruised, red, or hard. Avoid injecting into areas with scars or stretch marks.
- If you want to use the same injection site, make sure it is not the same spot on the injection site you used for a previous injection.
- I Hold the prefilled syringe by the needle safety guard.

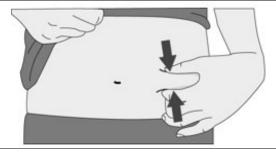
When ready, carefully pull the gray needle cap straight off and away from the body.

- Do not twist or bend the gray needle cap.
- **Do not** hold the prefilled syringe by the plunger rod.
- Do not put the gray needle cap back onto the prefilled syringe. Dispose of (throw away) the gray needle cap in your household trash.



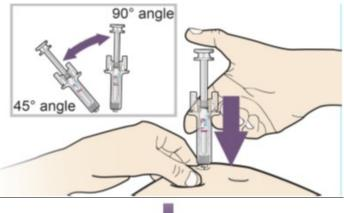
## Step 3: Inject the dose

- **J** Pinch the cleaned injection site to create a firm surface.
  - ! Keep skin pinched while injecting.



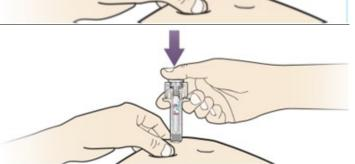
**K** - Hold the pinch. Insert the needle into the skin between 45 to 90 degrees.

Do not touch the cleaned area of the skin



**L** - Using slow and constant pressure, push the plunger rod until it reaches the bottom.

! The plunger must be pushed fully in order to inject the full dose.

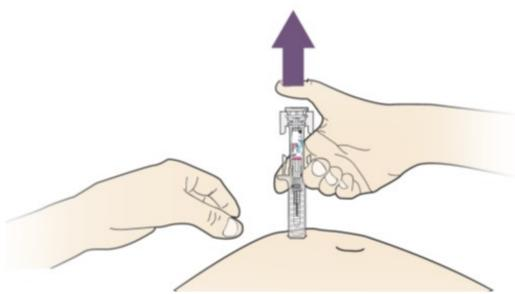


**M** - Once the entire dose has been injected, the needle safety guard will be triggered. You can do either of the following:

 Release the plunger until the entire needle is covered and then remove the needle from the injection site.

#### or

 Gently remove the needle from the injection site and release the plunger until the entire needle is covered by the needle safety guard.



After releasing the plunger, the needle safety guard will safely cover the injection needle.

- Once the needle has been removed from the injection site, dispose of the syringe
  and needle in your sharps disposal container right away. See "Step 4: Disposing
  of used prefilled syringes".
- If the needle safety guard is not activated or only partially activated, discard the product (without replacing the needle cap). See "Step 4:

- Disposing of used prefilled syringes".
- If your injection is given by another person, they should also be careful when removing the needle from your skin in order to prevent accidental needlestick injury and possible infections.
- When you remove the syringe, if it looks like the medicine is still in the syringe barrel, this means you have not received the full dose. Call your healthcare provider right away.

**N** - Examine the injection site. If there is blood, press a cotton ball or gauze pad on the injection site. Do not rub the injection site. Apply an adhesive bandage if needed.

## Step 4: Disposing of used prefilled syringes

- Put the used prefilled syringe in an FDA-cleared sharps disposal container right away after use. **Do not** throw away the syringe in the household trash.
- If you do not have an FDA-cleared sharps disposal container, you may use a household container that is:
  - made of heavy-duty plastic
  - can be closed with a tight-fitting, puncture-resistant lid without sharps being able to come out
  - upright and stable during use
  - leak-resistant
  - properly labeled to warn of hazardous waste inside the container
- When your sharps disposal container is almost full, you will need to follow your community guidelines for the right way to dispose of your sharps disposal container. There may be state or local laws about how you should throw away used needles and syringes. For more information about safe sharps disposal, and for specific information about sharps disposal in the state that you live in, go to the FDA's website at http://www.fda.gov/safesharpsdisposal.



Important: Keep the sharps disposal container out of the reach of children.

- **Do not** reuse the prefilled syringe.
- **Do not** recycle prefilled syringes or throw them into household waste.

This Instructions for Use has been approved by the U.S. Food and Drug Administration.

## Manufactured by:

Biocon Biologics Inc. 245 Main St, 2nd Floor Cambridge, MA 02142, U.S.A. U.S. License No. 2324

KR/DRUGS/KTK/28D/07/2006

Copyright © 2023 Biocon Biologics Inc. All rights reserved.

Revised: 06/2023

BF1638/05

#### PACKAGE/LABEL PRINCIPAL DISPLAY PANEL

NDC 83257-005-41 Rx only

Fulphila<sup>®</sup> (pegfilgrastim-jmdb) Injection 6 mg/0.6 mL

## **Single-Dose Prefilled Syringe**

Pegylated Recombinant Methionyl Human Granulocyte Colony-Stimulating Factor (PEG-r-metHuG-CSF) derived from *E Coli* 

## For Subcutaneous Use Only

Sterile Solution - No Preservative

## One 0.6 mL Single-Dose Prefilled Syringe

Each 0.6 mL prefilled syringe contains: 6 mg pegfilgrastim (based on protein mass only) in a sterile, clear, colorless, preservative-free solution (pH 4.0) containing acetate (0.7 mg), D-sorbitol (30 mg), polysorbate 20 (0.024 mg), and sodium (0.01 mg) in water for injection, USP.

No U.S. standard of potency

# Store refrigerated at 2° to 8°C (36° to 46°F) in original carton to Protect from Light. Do Not Freeze or Shake.

Keep this and all medication out of the reach of children.

**Dosage:** See prescribing information for dosage and instructions for use.

Manufactured by:

**Biocon Biologics Inc.** 

245 Main St, 2nd Floor

Cambridge, MA 02142, U.S.A.

U.S. License No. 2324

Product of India

KR/DRUGS/KTK/28D/07/2006

Copyright © 2023 Biocon Biologics Inc.

All rights reserved.



## **FULPHILA**

pegfilgrastim-jmdb injection

Product Information				
Product illiorillation				
Product Type	HUMAN PRESCRIPTION DRUG	Item Code (Source)	NDC:83257-005	
Route of Administration	SUBCUTANEOUS			
Active I wave die ut/Active Meiety				

	Active Ingredient/Active Molety		
	Ingredient Name	<b>Basis of Strength</b>	Strength
P	PEGFILGRASTIM (UNII: 3A58010674) (PEGFILGRASTIM - UNII:3A58010674)	PEGFILGRASTIM	6 mg in 0.6 mL

Inactive Ingredients		
Ingredient Name	Strength	
ACETIC ACID (UNII: Q40Q9N063P)		
POLYSORBATE 20 (UNII: 7T1F30V5YH)		
SODIUM HYDROXIDE (UNII: 55X04QC32I)		
SORBITOL (UNII: 506T60A25R)		
WATER (UNII: 059QF0KO0R)		

Packaging					
	#	Item Code	Package Description	Marketing Start Date	Marketing End Date
	1	NDC:83257- 005-41	1 in 1 CARTON	10/01/2023	
	1		0.6 mL in 1 SYRINGE; Type 3: Prefilled Biologic Delivery Device/System (syringe, patch, etc.)		

Marketing Information				
Marketing Application Number or Monograph Category Citation		Marketing Start Date	Marketing End Date	
BLA	BLA761075	10/01/2023		

## Labeler - Biocon Biologics Inc. (117609395)

Establishment			
Name	Address	ID/FEI	Business Operations
Biocon Biologics Limited		650501997	manufacture(83257-005), analysis(83257-005), pack(83257-005)

Revised: 12/2023 Biocon Biologics Inc.